# **Coverage Rate Reports**





# What is a Coverage Rate Report?

The coverage rate report allows organizations and clinics to measure their immunization rates (number and percent of patients up-to-date with vaccines) and obtain lists of patients who are due for vaccines.





# **Navigation**

∡ Mair

Home

Logout

Select Application

Select Organization

Select Facility

Select Pin

Document Center

Help

MyIR

#### Dashboard

#### Favorites

#### **∡** Patient

Search/Add

Demographics Remote Registry

Manage Population

#### Waitlist

✓ Vaccinations
View/Add

Forecast Summary

Exec. Dashboard

#### Lead

#### 

#### Search/Add

Search Results

Detail

## Physicians & Vaccinators

#### ▶ Orders/Transfers

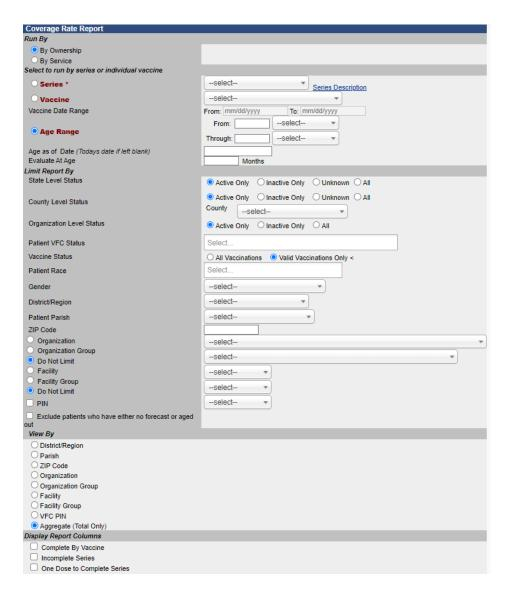
#### ∡ Reports

Patient Record

#### Report Module

State Reports

Mgmt Reports School Reports Login, select **Report Module** under reports on the left hand menu → Select **Coverage Rate Report** under the Registry section → then enter the parameters for the desired report







# **How to run for HPV 2 Dose Coverage Rates**

#### **HPV 2 Dose**

Run: By Ownership Series: HPV 2 Dose

Age Range: 156 months-167 months

Evaluate at Age: 156 months

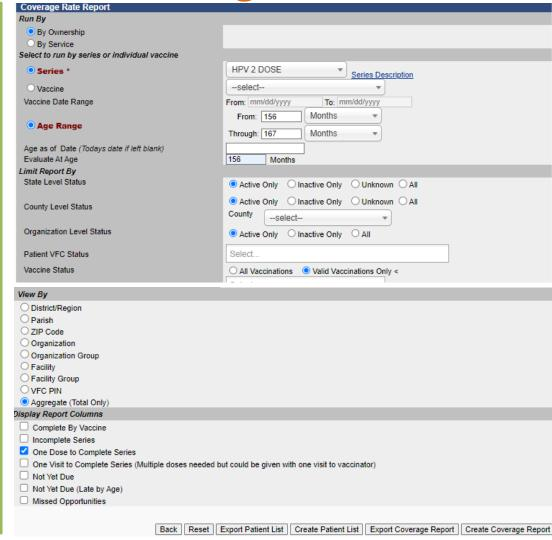
### **Limit Report By:**

- Patient Status: Active Only
- Vaccine Status: Valid Vaccinations Only
- View By: Aggregate (Total Only)
- VFC PIN: Choose the appropriate PIN from the scrolldown list (if applicable)

**Display Report Columns:** One dose to complete series (optional)

**Additional:** Choosing create patient list will show which patients are UTD, minimum valid date, recommended date, VFC eligibility, etc.

Create Coverage Report or Export Coverage Report (to export to excel)







# **How to run for HPV 3 Dose Coverage Rates**

### **HPV 3 Dose**

Run: By Ownership Series: HPV 3 Dose

Age Range: 13 years through 17 years

Evaluate at Age: left blank

### Limit Report By:

- Patient Status: Active Only
- Vaccine Status: Valid Vaccinations Only
- View By: Aggregate (Total Only)
- VFC PIN: Choose the appropriate PIN from the scroll-down list (if applicable)

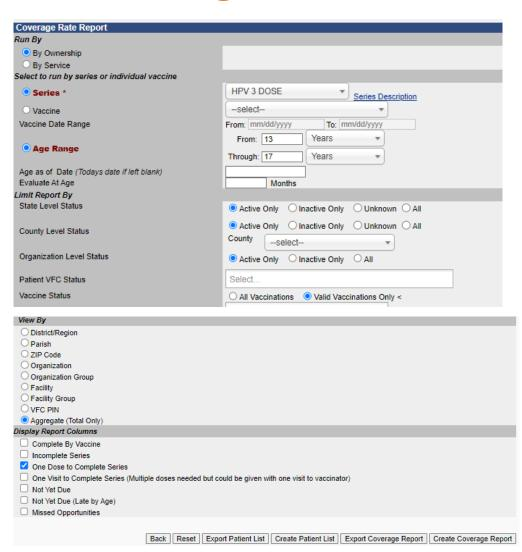
Display Report Columns: One dose to complete series (optional)

Additional: Choosing create patient list will show which patients are UTD, minimum valid date, recommended date, VFC eligibility, etc.

\*the 3 dose report should take into account any patients that completed the 2 dose series if initiated prior to age 15

Create Coverage Report or Export Coverage Report (to export to excel)







# **How to run for 7-Series Coverage Rates**

### 7-Series

Run: by Ownership Series: 4:3:1:3:3:1:4

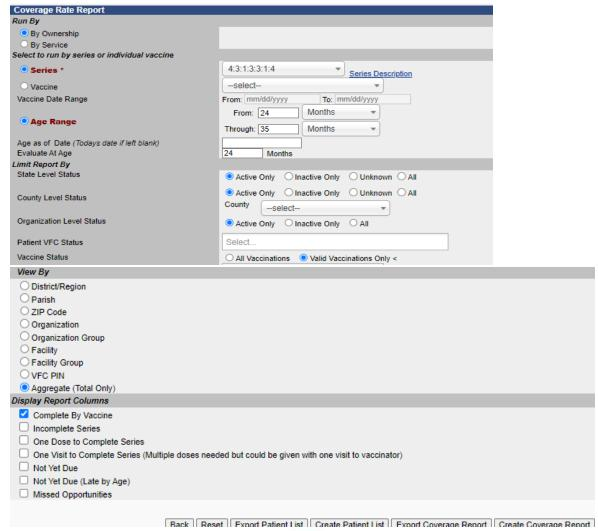
Age Range: 24months-35 months

Evaluate at Age: 24 months

### **Limit Report By:**

- Patient Status: Active Only
- Vaccine Status: Valid Vaccinations Only
- VFC PIN: Choose the appropriate PIN from the scroll-down list
- View By: Aggregate (Total Only)
- Display Report Columns: Complete By Vaccine

Create Coverage Report or Export Coverage Report (to export to excel)







# **Questions?**

# **Contact your Regional Team:**

#### Metro Region 1

Vanessa Hargrove 504-599-0128 Vanessa.Hargrove@la.gov

### Capitol Region 2

Cindy Aydell 225-342-2046 Cindy.aydell@la.gov

### Region 3

Amanda Melancon 985-449-4712 Amanda.Melancon@la.gov

#### **Acadian Region 4**

Allen Franks 337-262-5620 Region4Vaccine@la.gov

#### **Southwest Region 5**

Shonna McCarthy-Lewis 337-475-3245

Shonna.McCarthy-Lewis@la.gov

### Central Region 6

Lavillian Jordan 318-487-5264 Lavillian.Jordan@la.gov

#### Northwest Region 7

Tara J Black 318-676-7926 tara.black@la.gov

### Northeast Region 8

E. Joy Jordan 318-361-7217 Joy.Jordan@la.gov

#### Region 9

Haley Young 985-543-4941 haley.young@la.gov

